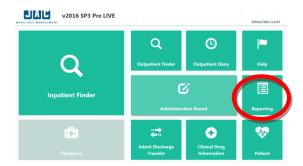
JAC EPMA Nursing Guide: MAC/MAP Reports

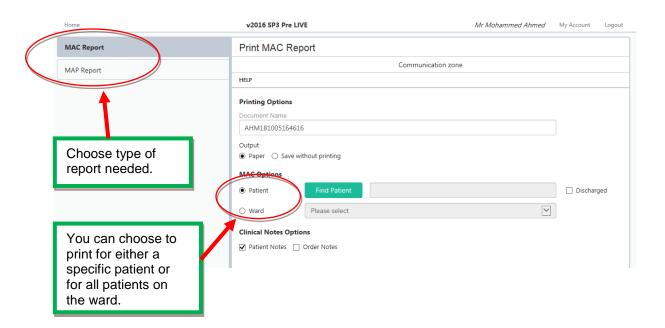
JAC User Guide - Generating medication Charts

Printing Medicines Charts

• Select 'Reporting' tile from the home screen

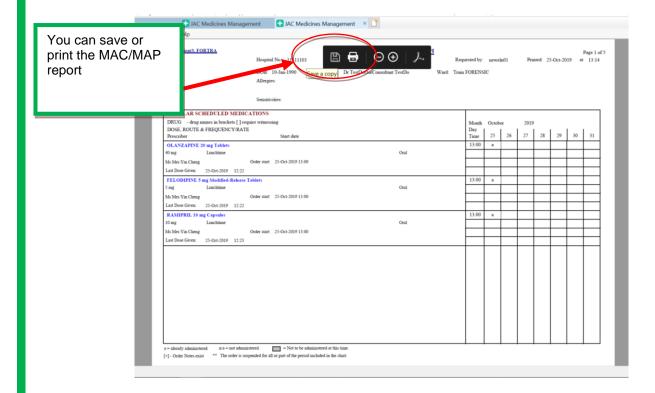


- The **MAC** report is a chart for the next 7 days which can be printed and used as a paper chart until the system is available.
- The MAP report shows all medicines previously administered during this admission. This is
 especially important for PRN medications so the maximum prescribed dose in 24 hours is not
 exceeded.
- You must always print both reports as you will be missing vital information if you only have access to one of them.

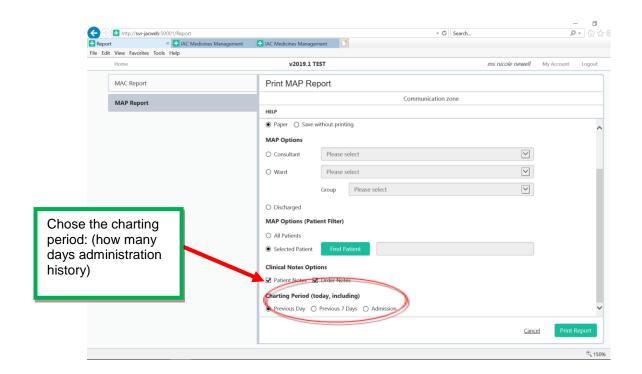


JAC User Guide - Generating medication Charts

MAC report:



Select MAP report:



JAC User Guide - Generating medication Charts

MAP report:

